RESEARCH ARTICLE



Use of underpasses by animals on a fenced expressway in a suburban area in western Poland

Agnieszka Ważna¹, Agnieszka Kaźmierczak², Jan Cichocki¹, Jacek Bojarski³, Grzegorz Gabryś¹

I Department of Zoology, Institute of Biological Sciences, University of Zielona Góra, Prof. Z. Szafrana St. 1, 65–516 Zielona Góra, Poland **2** Paderewskiego St. 3/36, 67–100 Nowa Sól, Poland **3** Department of Mathematical Statistics and Econometrics, Institute of Mathematics, University of Zielona Góra, Prof. Z. Szafrana St. 4a, 65–516 Zielona Góra, Poland

Corresponding author: Agnieszka Ważna (a.wazna@wnb.uz.zgora.pl)

Academic editor: J.A.G. Jaeger Received 19 February 2019 Accepted 2 March 2020 Published 24 April 2020
http://zoobank.org/1F56BD2F-4F0A-4F8E-810F-F9FD2ECDA421

Citation: Ważna A, Kaźmierczak A, Cichocki J, Bojarski J, Gabryś G (2020) Use of underpasses by animals on a fenced expressway in a suburban area in western Poland. Nature Conservation 39: 1–18. https://doi.org/10.3897/ natureconservation.39.33967

Abstract

Expressways act as barriers to animals that block free movement in their habitats, especially when the roads are continuously fenced to prevent collisions between animals and vehicles. Various types of animal passages have been repeatedly studied in terms of their utility, albeit rather less frequently in the suburban environment. We conducted our research in a section of the fenced expressway S3 connecting two closely located cities in western Poland (Lubuskie province). Over the course of one year, we monitored four underpasses intended for small- and medium-sized animals using tracks. The underpasses were inspected weekly. Animal traces most frequently found belonged to roe deer Capreolus capreolus (20.9%), red fox Vulpes vulpes (15.1%), wild boar Sus scrofa (14%), and domestic dog Canis l. familiaris (12.4%). Surprisingly, the results of our study indicate that underpasses for small and medium mammals are also used by ungulate mammals. The use of the underpasses varied seasonally, being the highest in spring (37.9%) and the lowest in winter (10.4%). Moreover, seasonal differences in the use of passages were related to particular species/groups of animal species. We found that 22% of animals that entered the passage did not completely traverse it. People accounted for 17.1% of all stated traces in the underpasses. Stagnant water in the underpasses reduced the number of predatory mammals and wild boars using the underpasses but did not affect the activity of roe deer. These studies indicate that animal underpasses located in suburban areas are used by many species of animals despite the activity of humans and domesticated mammals.

Copyright Agnieszka Ważna et al. This is an open access article distributed under the terms of the Creative Commons Attribution License (CC BY 4.0), which permits unrestricted use, distribution, and reproduction in any medium, provided the original author and source are credited.

Keywords

barrier effect, expressway, suburban area, vertebrate, wildlife underpasses

Introduction

At the global scale, roads have a considerable impact on the surrounding wildlife (Clevenger 2012). Among the most important effects of road infrastructure are the fragmented areas occupied by wild animals and barriers that isolate local animal populations (Forman et al. 2003, Coffin 2007, McGregor et al. 2008, Ascensão et al. 2015, Chen and Koprowski 2016, Andersson et al. 2017). The effect of such barriers on wildlife depends on animal behavior, population distribution, and dispersal capacity (Forman et al. 2003), which applies to many species of animals, especially with regard to modern roads with wide road lanes (Rico et al. 2007). In addition, road traffic is a stressor for wild animals (Navarro-Castilla et al. 2014, Wiącek and Polak 2015).

Another equally important effect of road infrastructure is wildlife mortality due to collisions with vehicles (Trombulak and Frissell 2000). Animal mortality may be attributed to various factors related to their activity in road corridors, for example, crossing the road, settling in the neighborhood of the road, or using the road as a feeding ground (Sabino-Marques and Mira 2011). Worldwide, this problem (in various degrees) ranges from urbanized and industrialized areas to natural ecosystems and affects many animal species (Hels and Buchwald 2001, Hell et al. 2005, Gryz and Krauze 2008, Borkovcová et al. 2012, Brzeziński et al. 2012, Hothorn et al. 2012, Ruiz-Capillas et al. 2015, Visintin et al. 2016).

With new investments in road infrastructure, various solutions are used to prevent these collisions and to simultaneously allow animals to move around the area that the road crosses. The solutions include tunnels (e.g. for amphibians), underpasses, and overpasses. The size of a passage affects its usage by various animal species that show selectivity in this aspect, especially large animals (van Bohemen 1998, Gloyne and Clevenger 2001, Ford et al. 2017). The passages for animals significantly reduce the effect of fragmentation of habitats, improve the communication between populations, and limit wildlife activity within the road lane (Simpson et al. 2016). Also, road fencing or a combination of fencing and crossing structures reduce the risk of animal-vehicle collisions (Ascensão et al. 2014, Huijser et al. 2016, Rytwinski et al. 2016).

The usage of the passages by wildlife also depends on the location of the passages in the environment as well as their sizes and shapes. In numerous publications on the use of underpasses by animals, the problem of animals rejecting the option of moving under the road has not been raised. It is unknown how many individuals withdraw from passing under the road by using an underpass after having entered it. Furthermore, there are no known factors that have been reported to affect such animal behaviors.

This study was conducted with the aim of estimating the usage of underpasses under an expressway by wildlife in a suburban environment. We tested the hypotheses that (1) the number of animals that use underpasses varies during the year; (2) underpasses that

differ in technical parameters are not used by animals to the same extent; (3) the stagnation of rainwater in underpasses does not affect their use by large animals, such as roe deer and wild boar; (4) animals that intend to migrate rarely abandon their attempts during the action; and (5) human activity in underpasses adversely affects their use by wildlife.

Materials and methods

Study area

This research covered a section (16 km) of the S3 expressway located in western Poland between the cities Zielona Góra (138,898 inhabitants) and Nowa Sól (39,459 inhabitants; Figure 1). The road is a part of the international E65 road, which is the element of the trans-European transport corridor. The S3 road follows the meridian line from the Baltic seaports Świnoujście-Szczecin in the north at the western Polish border to reach the border with Czechia in the south. Via ferry lines, this route provides the shortest direct connection between southern Scandinavia and the northern part of Czechia. In 2010, the average traffic on this route amounted to 16,891 vehicles/day (GPR 2010).

The section of the expressway that was monitored in this study was built in 2006–08, and it was the first two-lane road of an expressway type in the western part of Poland. The second two-lane roadway was built after the present studies have been completed, in 2015–18, and the construction included the reconstruction of animal passages. During the monitoring period of our study, the roadway was fenced and separated the surrounding areas, thus preventing animals from entering the road lane. The fence is 220 cm high. The mesh size is 20×30 cm. From the ground up to 100 cm, the mesh is dense and is of 5×30 cm size. It allows medium and small mammals to enter the road. During our study, we did not conduct any survey on the mortality of animals caused by collisions with vehicles.

The road runs in a lowland landscape. Vegetation on both sides of the road includes mainly pine forests, with the dominant Scots pine *Pinus sylvestris*, and an admixture of black locust *Robinia pseudoacacia* and Norway maple *Acer platanoides*. The undergrowth comprises shrubs such as: bird cherry *Padus avium*, alder buckthorn *Frangula alnus*, young Norway maple, and northern red oak *Quercus rubra*. In several places, the road adjoins meadows with willows *Salix* spp. Monitored passages are located in the same environmental conditions.

Species of medium- and large-sized mammals that occur in the area near the expressway and were included in hunters' inventories of the years 2012–13 include: red deer *Cervus elaphus* (19 individuals), roe deer *Capreolus capreolus* (330 individuals), wild boar *Sus scrofa* (70 individuals), red fox *Vulpes vulpes* (35 individuals), pine marten *Martes martes* and stone marten *Martes foina* (20 individuals), European badger *Meles meles* (19 individuals), raccoon dog *Nyctereutes procyonoides* (20 individuals), European polecat *Mustela putorius* (11 individuals) European hare *Lepus europaeus* (29 individuals) (data available from Polish Hunting Association in Zielona Góra).

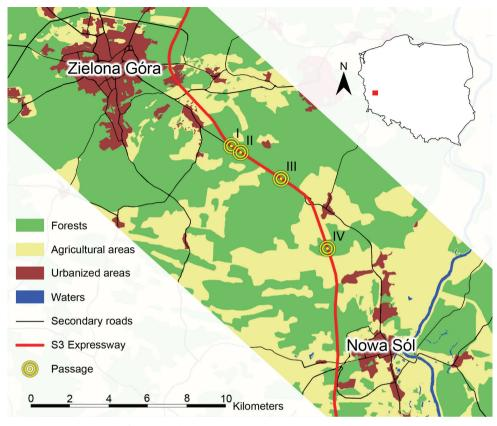


Figure 1. Distribution of monitored underpasses under the S3 expressway in western Poland.

Monitoring of underpasses

This research included four underpasses for small- and medium-sized animals (Figure 2). The longest distance between the first and fourth underpass was 6.6 km. The monitoring was carried out systematically once a week from April 1, 2012 to March 31, 2013. In total, 52 checks were carried out at each underpass. Each monitoring event comprised two visits on consecutive days. On the first visit, the sandy ground on the entire area of each underpass was raked (Figure 3). The track-beds in underpasses were 37 m long, 3–6 m wide, 196 m² raked area (underpass I), 17 m long, 4 m wide, 64 m² raked area (underpass II), 40 m long, 2 m wide, 71 m² raked area (underpass III), and 25 m long, 7 m wide, 160 m² raked area (underpass IV). On the second visit we identified the animal species based on the animal footprints on the ground. Identification of the footprints was made following Romanowski (1998) and Jędrzejewski and Sidorovich (2010). Furthermore, we monitored the movement of people in the underpasses.

We did not distinguish between species that – due to their similar size, body structure, and movement – could be easily misidentified. We described these as groups of



Figure 2. Monitored S3 expressway underpasses in western Poland.



Figure 3. Preparation of track beds for survey of animals' activity in underpass in S3 expressway.

species: large mustelids: pine marten, stone marten, European polecat; small mustelids: stoat *Mustela erminea*, and least weasel *Mustela nivalis*; small mammals: rodents from genus *Apodemus* and *Microtus*, and soricomorphs.

The monitored underpasses are intended to aid small- and medium-sized animals. Along the section of the road we monitored, there are no other passages. The underpasses are elliptical in shape. They consist of sections characterized by different size parameters. Between the sections, there are openings in which animals are exposed to traffic-related factors (e.g. noise, lighting; Table 1).

Number of crossing			Dimens	ions (m)	Crossing type		
		Width	Height	Length	OI		
I s	section Ia	6.4	2.2	8.1	1.74	underpass for medium mammals	
5	section Ib	6.4	2.5	16.2	0.99		
5	section Ic	3.1	1.9	13.1	0.45	drainage	
II		3.8	1.5	16.8	0.34	underpass for small mammals	
III s	section IIIa	1.75	1.7	7.8	0.30	drainage	
5	section IIIb	1.75	1.45	18.7	0.14	underpass for small mammals	
5	section IIIc	1.9	1.1	13.1	0.16	-	
IV s	section IVa	6.5	2	7.3	1.78	underpass for medium mammals	
5	section IVb	6.5	2	17.3	0.75	-	

Table 1. Type, dimensions, openness index (OI) and function of the monitored crossing structures in the S3 expressway in western Poland.

We calculated the openness index (OI) according to the following formula:

Openness index = (width \times height) / length

We calculated the index of use (UI) of the underpasses for particular animal species/groups by the formula:

Index of use = number of individuals of each species found in the underpass / number of underpass checks

We determined the percentage of a particular species in relation to the total number of individuals found to have used the underpass, and the percentage of individuals of a given species in relation to the total number of recorded animals. We analyzed the variability of wildlife activity in months and seasons: spring (March–May), summer (June–August), autumn (September–November), and winter (December–February). We calculated the Shannon Diversity Index (H) for every wildlife underpass.

For the calculations, the R program (R Core Team, 2018) was used.

Results

During the year-round monitoring, we recorded traces of 364 animals in the four underpasses under the S3 road. This translates to an average of seven animals per crossing monitoring event. Of the 15 animal species/groups we found, the most frequently recorded animals included: roe deer (UI = 1.46), red fox (UI = 1.05), and wild boar (UI = 0.98). Moreover, the underpasses were intensively used by domestic dogs *Canis l. familiaris* (UI = 0.86; Figure 4).

The use of the underpasses by wildlife was variable. The most intensively used underpasses were I (UI = 2.70) and IV (UI = 2.42). Underpasses II and III were used less frequently, and their utilization rate amounted to 0.94 and 0.92, respectively.

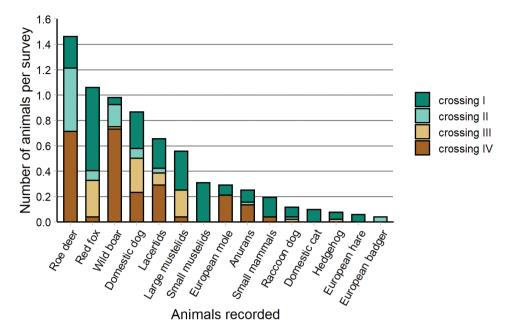


Figure 4. Activity of animals that explored and crossed the S3 expressway underpasses in suburban areas in western Poland.

The differences in the underpass efficiencies are statistically significant ($\chi^2 = 244.92$, df = 42, p < 0.001). Additionally, underpasses I and IV featured higher values of H index (Table 2).

Individual animal species showed preferences for select underpasses. Wild boar did not select all the underpasses with equal frequency ($\chi^2 = 69.39$, df = 3, p < 0.001), and the species was most frequently found in Underpass IV. Roe deer more frequently chose underpasses IV and II than I and III ($\chi^2 = 40.53$, df = 3, p < 0.001). Large mustelids preferred underpasses I and III ($\chi^2 = 23.55$, df = 3, p < 0.001), whereas small mustelids used only Underpass I ($\chi^2 = 48.00$, df = 3, p < 0.001).

We discovered a seasonal diversity in wildlife activity in the underpasses (χ^2 = 86.251, df = 42, p < 0.001; Table. 3). The greatest activity was observed in the spring, and the underpasses were most intensively used in April, May, and June (Figure 5). This activity was reduced by half in winter.

Roe deer revealed higher activity in the spring and summer seasons ($\chi^2 = 19.47$, df = 3, p < 0.001). Wild boar used the underpasses mainly in spring. In the remaining seasons, wildlife rarely used the underpasses and, in winter, the underpasses were almost unused ($\chi^2 = 43.51$, df = 3, p < 0.001). Small mustelids were most frequently using the underpasses in summer and autumn. However, in spring and winter, their activity decreased ($\chi^2 = 11.00$, df = 3, p = 0.011). Moreover, increased activity of domestic dogs was recorded in spring ($\chi^2 = 11.80$, df = 3, p = 0.008). Half of the total number of the recorded species/groups was found to be inactive in winter (anurans, lacertids, European hare, hedgehog, wild boar, European badger, and raccoon dog) (Table 3).

Animal species /	Crossing									Total	
group of species	I		II		III		IV				
-	Ν	%	Ν	%	Ν	%	Ν	%	Ν	%	
Anurans	5	3.6	1	2.0	0	0	7	5.6	13	3.6	
Lacertids	12	8.5	2	4.1	5	10.4	15	11.9	34	9.3	
European mole	4	2.8	0	0	0	0	11	8.7	15	4.1	
Small mammals	8	5.7	0	0	0	0	2	1.6	10	2.8	
European hare	3	2.1	0	0	0	0	0	0	3	0.8	
Hedgehog	3	2.1	0	0	1	2.1	0	0	4	1.1	
Roe deer	13	9.2	26	53.1	0	0	37	29.4	76	20.9	
Wild boar	3	2.1	9	18.4	1	2.1	38	30.2	51	14.0	
Red fox	34	24.1	4	8.2	15	31.2	2	1.6	55	15.1	
European badger	0	0	2	4.1	0	0	0	0	2	0.6	
Raccoon dog	4	2.8	1	2.0	1	2.1	0	0	6	1.7	
Domestic cat	5	3.6	0	0	0	0	0	0	5	1.4	
Domestic dog	15	10.6	4	8.2	14	29.2	12	9.5	45	12.4	
Large mustelids	16	11.4	0	0	11	22.9	2	1.6	29	8.0	
Small mustelids	16	11.4	0	0	0	0	0	0	16	4.4	
Total	141	100.0	49	100.0	48	100.0	126	100.0	364	100.0	
Shannon diversity index H'	3.393		1.183		1.284		2.426		_		

Table 2. Wildlife activity in the S3 expressway underpasses in suburban areas. All animals observed in the underpasses were counted, including the ones that crossed the road and those which abandoned their attempts.

Table 3. Seasonal activity of wildlife in the S3 expressway underpasses in suburban area in western Poland.

Animal species/	Spring		Summer		Autumn		Winter	
group species	Ν	%	Ν	%	Ν	%	Ν	%
Anurans	2	1.5	4	3.9	7	8.3	0	0
Lacertids	18	13.0	11	10.6	5	6.0	0	0
European mole	6	4.4	3	2.9	4	4.8	2	5.3
Small mammals	6	4.4	1	1.0	2	2.4	1	2.6
European hare	1	0.7	1	1.0	1	1.2	0	0
Hedgehog	3	2.2	0	0	1	1.2	0	0
Roe deer	23	16.7	32	30.8	15	17.9	6	15.8
Wild boar	32	23.2	10	9.6	9	10.7	0	0
Red fox	11	8.0	14	13.5	17	20.2	13	34.2
European badger	1	0.7	0	0	1	1.2	0	0
Raccoon dog	3	2.2	2	1.9	1	1.2	0	0
Domestic cat	1	0.7	1	1.0	1	1.2	2	5.3
Domestic dog	21	15.2	6	5.8	9	10.7	9	23.7
Large mustelids	9	6.5	10	9.6	6	7.1	4	10.5
Small mustelids	1	0.7	9	8.7	5	6.0	1	2.6
Total	138	100.0	104	100.0	84	100.0	38	100.0
Seasonal %	37.9		28.6		23.1		10.4	

During the monitoring period, we found that rainwater stagnates periodically in underpasses II, III, and IV. However, water did not stagnate in Underpass I. Underpass IV was flooded with water in 17% of control, Underpass II in 77% of control, and Underpass III in 35% of control. The differences in the period of water stagnation in the underpasses are statistically significant ($\chi^2 = 52.701$, df = 3, p < 0.001). Wild boar

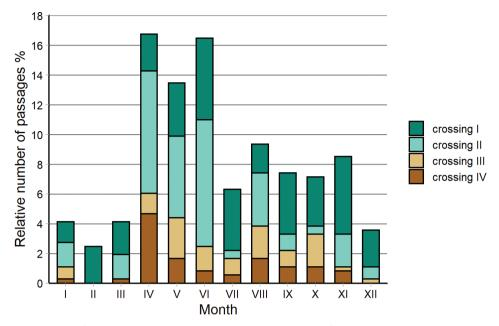


Figure 5. Use of S3 expressway underpasses in western Poland by wildlife that explored and crossed the road.

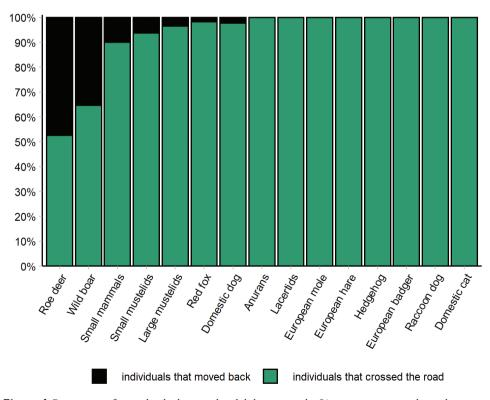


Figure 6. Proportion of animals which crossed and did not cross the S3 expressway using the underpasses.

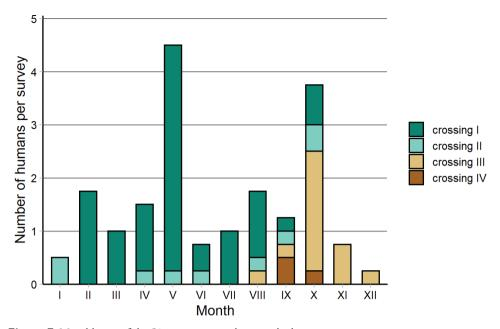


Figure 7. Monthly use of the S3 expressway underpasses by humans.

avoided underpasses where there was stagnating water ($\chi^2 = 46.394$, df = 3, p < 0.001), whereas roe deer did not reveal any activity alterations and used the underpasses with equal frequency regardless of water stagnation ($\chi^2 = 19.4$, df = 3, p < 0.001). Only 4% of carnivorous mammals used the underpasses when they were flooded.

Some animals (22%, Figure 6) abandoned their route to the other side of the road through the underpasses. These were mainly roe deer, wild boars, large and small mustelids, small mammals, foxes, and dogs. Among the species that abandoned attempts to cross the road, roe deer (90%) and wild boar (55%) predominated (Figure 5). Underpass IV was the most frequently abandoned crossing.

During the year, we also found human activity in the underpasses (75 persons). People used individual underpasses to a different degree ($\chi^2 = 64.68$, df = 3, p < 0.001). The largest proportion of footprints (64%) were found in Underpass I, localized closest to the town Zielona Góra. In the remaining underpasses, human activity was lower (Figure 7).

Discussion

Many factors affect the use of underpasses by wildlife, for example, appropriate design, size parameters (dimensions), and appropriate location (Forman et. al. 2003, Kleist et al. 2007, Grilo et al. 2008). The results of this study show that underpasses for animals under the fenced S3 expressway were used by wildlife despite their structural features that expose wildlife to noise and car lights. The utilization rate of the monitored underpasses is higher than for similar underpasses in Spain (Mata et al. 2008).

The problem of underpass use by animals is widely studied worldwide in regard to various aspects, e.g., vegetation covering the area near entrances to the underpass, road fencing, and distance to urban areas (e.g. Clevenger et al. 2001, Ascensão and Mira 2007). The final results of monitoring are largely influenced by the specificity of the composition of local wildlife populations. In Poland, all newly built motorways and expressways are fenced and associated with animal passages. It is difficult to compare the results obtained in western Poland with those from other national surveys, although monitoring is carried out for numerous new road investments in Poland. However, scientific institutions or people interested in publishing the results (with the commissioner's consent) rarely participate in such research projects. Therefore, it is difficult to estimate a complete overview of the effectiveness of the constructed animal passes.

There is a significant publication that discusses the usage of underpasses under expressways by wildlife in the mountains in the south of Poland (Mysłajek et al. 2016). The authors indicate a higher efficiency of viaducts, which, on an annual scale, are used more intensively. The results obtained in our research confirm the observations described in the abovementioned publication – that is, the underpasses are most frequently used by roe deer and fox. Red foxes prefer smaller passages and use them more often than other mammals. Red foxes were not sensitive to landscape parameters and road traffic in contrast to roe deer (Seiler and Olsson 2009). In our research, wild boars were frequent users of the underpass. This result is in contrast to observations in mountain areas (Mysłajek et al. 2016).

Furthermore, in western Poland we observed a much smaller difference between the numbers of domesticated and wild species despite the passages being situated in urbanized areas. In southern Poland, domesticated species accounted for 25% of all recorded animals (Mysłajek et al. 2016). In examined underpasses, we noted high activity of domestic dogs, which could deter the activities of wild species. The penetration of dogs into rural areas is a common problem in Poland (Krauze-Gryz and Gryz 2014). Results of other research stress the significant relationship between the distance from urban areas and the usage of passes by domesticated animals. These studies also direct attention to the importance of localization of passes for animals away from urban areas (Ascensão and Mira 2007).

Species of mammals observed in passages under S3 road are characteristic of woodland areas of western Poland (Gabryś et al. 2005). In the underground passages, we did not find any large ungulate mammals (e.g. red deer) due to small dimensions of these passages. The size of the passage is of key importance here, because the red deer prefer larger openings (Ballók et al. 2010). Moose *Alces alces* can be seen in the immediate vicinity of the road. In the close neighborhood, there were some attempts by moose to get into the road lane despite the security measures applied (Ważna et al. 2014). After finishing our research, the S3 expressway was rebuilt. New overpasses for large mammals were created and the situation on the road has improved. This is very important also for the wolf *Canis lupus* population, which is now expanding in western Poland (Nowak et al. 2017). The species was not observed in our research,

which can be explained by both the type of passages and the vicinity of the city. Some species observed in passages occurred rarely as a result of the local population size. The population of the hare in Poland is low, especially in forest environments (Kamieniarz et al. 2013). Badgers prefer fertile mixed forests and are rarely found in poor pine forests (Kowalczyk et al. 2003). Similarly, hedgehogs *Erinaceus* spp. prefer open suburban areas (Reeve 1994). We did not observe tracks of the red squirrel *Sciurus vulgaris*, either, despite the passages being situated in forests.

The use of underpasses by roe deer and wild boar is surprising because the underpasses were intended for small- and medium-sized animals and underpasses I, II and III were characterized by low openness ratio index. Underpass IV was used most frequently by roe deer and wild boar possibly due to the higher value of openness ratio index. Nevertheless, we confirmed the observations of Mata et al. (2008) that small passages reduce the barrier effect for these species. Roe deer seems to be a species with a high adaptability to difficult conditions of mobility. It has been observed that during summer heat, the roe deer stay in the small amphibian crossings under highway during the day, thus protecting themselves from the sun (Skierska and Cichocki, own observations). Various studies found that many animals use drainage culverts even though they were not originally designed for wildlife. They are important for animals for the crossing of the roads (Ng et al 2004). Small drainage culverts were used by North American species, such as cervids (e.g. mule deer Odocoileus hemionus) or large carnivorous mammals (e.g. black bear Ursus americanus, bobcat Lynx rufus) (Clevenger and Waltho 2000, Krawchuk et al. 2005, Marangelo 2019). However, drainage culverts cannot replace conventional wildlife passages for mammals, mainly because the highwater levels and the use of polyethylene as construction material decrease the number of successful passages. Only half of the species observed outside of the drainage culverts were detected making full crossings (Brunen et al. in press).

The results of our study indicate significant seasonal differences in the use of animal passages. The examined road underpasses were used most intensively in spring and least frequently in winter. The results confirm the observations made by Mysłajek et al. (2016), where analogous relationship was reported. Furthermore, it is associated with a reduced tendency of wildlife migration and road crossing in winter (Kämmerle et al. 2017). In winter, no individuals of some species were observed in the underpasses because, in Central Europe, many animals hibernate in winter (anurans, lacertids, hedgehogs, etc.) or show reduced activity (European badger, raccoon dog, etc.). From spring to autumn, animals are more active due to the seasonal breeding and rearing the young. In addition, in autumn, the recorded annual sizes of animal populations reach the maximum numbers (e.g. red fox population) (Goszczyński 1989). In Western Europe, where the climate is warmer, seasonal differences are less distinct (Yanes et al. 1995, Ascensão and Mira 2007, Mata et al. 2009).

The results of this research indicate that a large proportion of animals that attempt to move through the underpass under a road abandon these attempts. Standard monitoring with the use of strips of sand did not allow us to record the number of animals that turned back before traversing the passage. We assume that animals that have passed through the monitored strip and turned back, in some cases, might have been even counted twice. Villalva et al. (2013) reported that the use of underpasses that remain flooded for most of the year (more than 3 cm of water-depth) is less frequent than the use of dry passages. In our studies, only a small percent of carnivorous mammals used the underpasses when they were flooded. Especially foxes and badgers prefer culverts that are dry throughout the year (Villalva et al. 2013). In our study, underpasses with stagnating water were also avoided by wild boar.

Human presence, moreover, has an impact on the use of underpasses. The fewer people use an underpass, the more animals tend to use it (Grilo et al. 2008, Barrueto et al. 2014, Clevenger and Barrueto 2014). In our study, people most frequently used the underpass I, which was localized near the city. The interference by humans could have had a negative effect on use of the passage by ungulate species. People most frequently used the underpasses in May and October. In May, the temperatures rise in this part of Europe and, therefore, city residents eagerly choose activities in surrounding forests. In October, on the other hand, human activity increases due to the tradition of mushroom picking. In the remaining months of the monitoring, human activity was distinctly lower. In May and October, we observed lower numbers of wildlife in the underpasses in comparison to other spring and autumn months.

The obtained results indicate the importance of planning and construction of animal passages even in urbanized areas which do not display unique natural characteristics. Underpasses are an important element to prevent the isolation of local populations and, presumably, could reduce the negative impact of urban development.

Acknowledgments

We thank the Polish Hunting Association in Zielona Góra for providing a hunters' mammals inventories. We are particularly grateful to the Academic Editor and anonymous reviewers for helpful comments on the manuscript.

References

- Andersson P, Koffman A, Sjödin NE, Johansson V (2017) Roads may act as barriers to flying insects: Species composition of bees and wasps differs on two sides of a large highway. Nature Conservation 18: 41–59. https://doi.org/10.3897/natureconservation.18.12314
- Ascensão F, Mira A (2007) Factors affecting culvert use by vertebrates along two stretches of road in southern Portugal. Ecological Research 22(1): 57–66. https://doi.org/10.1007/s11284-006-0004-1
- Ascensão F, Grilo C, LaPoint S, Tracey J, Clevenger AP, Santos-Reis M (2014) Inter-individual variability of stone marten behavioral responses to a highway. PLoS ONE 9(7): e103544. https://doi.org/10.1371/journal.pone.0103544

- Ascensão F, Mata C, Malo JE, Ruiz-Capillas P, Silva C, Silva AP, Santos-Reis M, Fernandes C (2015) Disentangle the causes of road barrier effect in small mammals through genetic patterns. PLoS ONE 11(3): e0151500. https://doi.org/10.1371/journal.pone.0151500
- Ballók Z, Náhlik A, Tari T (2010) Effects of building a highway and wildlife crossings in a red deer (*Cervus elaphus*) habitat in Hungary. Acta Silvatica & Lignaria Hungarica 6: 67–74.
- Barrueto M, Ford AT, Clevenger A (2014) Anthropogenic effects on activity patterns of wildlife at crossing structures. Ecosphere 5(3): 1–27. https://doi.org/10.1890/ES13-00382.1
- Borkovcová M, Mrtka J, Winkler J (2012) Factors affecting mortality of vertebrates on the roads in the Czech Republic. Transportation Research Part D, Transport and Environment 17(1): 66–72. https://doi.org/10.1016/j.trd.2011.09.011
- Brunen B, Daguet C, Jaeger JAG (in press) What attributes are relevant for drainage culverts to serve as efficient road crossing structures for mammals? Journal of Environmental Management.
- Brzeziński M, Eliava G, Żmihorski M (2012) Road mortality of pond-breeding amphibians during spring migrations in the Mazurian Lakeland, NE Poland. European Journal of Wildlife Research 58(4): 685–693. https://doi.org/10.1007/s10344-012-0618-2
- Chen HL, Koprowski JL (2016) Barrier effects of roads on an endangered forest obligate: Influences of traffic, road edges, and gaps. Biological Conservation 199: 33–40. https://doi. org/10.1016/j.biocon.2016.03.017
- Clevenger AP (2012) Mitigating continental scale bottlenecks: How small-scale highway mitigation has large-scale impacts. Ecological Restoration 30(4): 300–307. https://doi.org/10.3368/er.30.4.300
- Clevenger AP, Barrueto M (2014) Trans-Canada Highway Wildlife and Monitoring Research, Final Report. Part B: Research. Prepared for Parks Canada Agency, British Columbia, Radium Hot Springs, 304 pp.
- Clevenger AP, Waltho N (2000) Factors influencing the effectiveness of wildlife underpasses in Banff National Park, Alberta, Canada. Conservation Biology 14(1): 47–56. https://doi. org/10.1046/j.1523-1739.2000.00099-085.x
- Clevenger AP, Chruszcz B, Gunson K (2001) Drainage culverts as habitat linkages and factors affecting passage by mammals. Journal of Applied Ecology 38(6): 1340–1349. https://doi.org/10.1046/j.0021-8901.2001.00678.x
- Coffin AW (2007) From roadkill to road ecology: A review of the ecological effects of roads. Journal of Transport Geography 15(5): 396–406. https://doi.org/10.1016/j.jtrangeo.2006.11.006
- Ford AT, Barrueto M, Clevenger AP (2017) Road mitigation is a demographic filter for grizzly bears. Wildlife Society Bulletin 41(4): 712–719. https://doi.org/10.1002/wsb.828
- Forman RTT, Sperling D, Bissonette JA, Clevenger AP, Cutshall CD, Dale VH, Fahrig L, France R, Goldman CR, Heanue K, Jones JA, Swanson FJ, Turrentine T, Winter TC (2003) Road Ecology. Science and Solutions. Island Press, Washington, 481 pp.
- Gabryś G, Cichocki J, Ważna A (2005) Ssaki. In: Jermaczek A, Maciantowicz M (Eds) Przyroda Ziemi Lubuskiej. Wydawnictwo Klubu Przyrodników, Świebodzin, 217–235. [In Polish]
- Gloyne CC, Clevenger AP (2001) Cougar *Puma concolor* use of wildlife crossing structures on the Trans-Canada highway in Banff National Park, Alberta. Wildlife Biology 7(1): 117–124. https://doi.org/10.2981/wlb.2001.009

- Goszczyński J (1989) Population dynamic of the red fox in Central Poland. Acta Theriologica 34: 141–154. https://doi.org/10.4098/AT.arch.89-10
- GPR [Generalny Pomiar Ruchu] (2010) Średni dobowy ruch (SDR) w 2010 roku na drogach krajowych. General Directorate for National Roads and Motorways, Warszawa. http://www.siskom.waw.pl/nauka/gpr/SDR_w_pkt_pomiarowych_w_2010_roku.pdf [In Polish]
- Grilo C, Bissonette JA, Santos-Reis M (2008) Response of carnivores to existing highway culverts and underpasses: Implications for road planning. Biodiversity and Conservation 17(7): 1685–1699. https://doi.org/10.1007/s10531-008-9374-8
- Gryz J, Krauze D (2008) Mortality of vertebrates on a road crossing the Biebrza Valley (NE Poland). European Journal of Wildlife Research 54(4): 709–714. https://doi.org/10.1007/s10344-008-0200-0
- Hell P, Plavý R, Slamečka J, Gašparik J (2005) Losses of mammals (Mammalia) and birds (Aves) on roads in the Slovak part of Danube Basin. European Journal of Wildlife Research 51(1): 35–40. https://doi.org/10.1007/s10344-004-0068-6
- Hels T, Buchwald E (2001) The effect of road kills on amphibian populations. Biological Conservation 99(3): 331–340. https://doi.org/10.1016/S0006-3207(00)00215-9
- Hothorn T, Brandl R, Müller J (2012) Large-scale model-based assessment of deer-vehicle collision risk. PLoS ONE 7(2): e29510. https://doi.org/10.1371/journal.pone.0029510
- Huijser MP, Fairbank ER, Camel-Means W, Graham J, Watson V, Basting P, Becker D (2016) Effectiveness of short section of wildlife fencing and crossing structures along highways in reducing wildlife-vehicle collisions and providing safe crossing opportunities for large mammals. Biological Conservation 197: 61–68. https://doi.org/10.1016/j.biocon.2016.02.002
- Jędrzejewski W, Sidorovich V (2010) The Art of Tracking Animals. Mammal Research Institute Polish Academy of Sciences, Białowieża, 227 pp.
- Kamieniarz R, Voigt U, Panek M, Strauss E, Niewęgłowski H (2013) The effect of landscape structure on the distribution of brown hare *Lepus europaeus* in farmlands of Germany and Poland. Acta Theriologica 58(1): 39–46. https://doi.org/10.1007/s13364-012-0091-z
- Kämmerle J-L, Brieger F, Kröschel M, Hagen R, Storch I, Suchan R (2017) Temporal patterns in road crossing behaviour in roe deer (*Capreolus capreolus*) at sites with wildlife warning reflectors. PLoS ONE 12(9): e0184761. https://doi.org/10.1371/journal.pone.0184761
- Kleist AM, Lancia RA, Doerr PD (2007) Using video surveillance to estimate wildlife use of a highway underpass. The Journal of Wildlife Management 71(8): 1–8. https://doi. org/10.2193/2007-070
- Kowalczyk R, Zalewski A, Jędrzejewska B, Jędrzejewski W (2003) Spatial organization and demography of badgers (*Meles meles*) in Białowieża Primeval Forest, Poland, and the influence of earthworms on badger densities in Europe. Canadian Journal of Zoology 81(1): 74–87. https://doi.org/10.1139/z02-233
- Krauze-Gryz D, Gryz J (2014) Free-ranging domestic dogs (*Canis familiaris*) in Central Poland: Density, penetration range and diet composition. Polish Journal of Ecology 62(1): 183–193. https://doi.org/10.3161/104.062.0101
- Krawchuk A, Larsen KW, Weir RD, Davis H (2005) Passage through a small drainage culvert by mule deer, *Odocoileus hemionus*, and other mammals. Canadian Field Naturalist 119(2): 296–298. https://doi.org/10.22621/cfn.v119i2.119

- Marangelo P (2019) Reducing wildlife mortality on roads in Vermont: determining relationships between structure attributes and wildlife movement frequency through bridges and culverts to improve related conservation investments. The Nature Conservancy, Vermont Chapter.
- Mata C, Hervás I, Herranz J, Suárez F, Malo JE (2008) Are motorway wildlife passages worth building? Vertebrate use of road-crossing structures on a Spanish motorway. Journal of Environmental Management 88(3): 407–415. https://doi.org/10.1016/j.jenvman.2007.03.014
- Mata C, Hervás I, Herranz J, Malo JE, Suárez F (2009) Seasonal changes in wildlife use of motorway crossing structures and their implication for monitoring programmes. Transportation Research Part D, Transport and Environment 14(7): 447–452. https://doi. org/10.1016/j.trd.2009.05.001
- McGregor RL, Bender DJ, Fahring L (2008) Do small mammals avoid roads because of the traffic? Journal of Applied Ecology 45(1): 117–123. https://doi.org/10.1111/j.1365-2664.2007.01403.x
- Mysłajek RW, Nowak S, Kurek K, Tołkacz K, Gewartowska O (2016) Utilisation of a wide underpass by mammals on an expressway in the Western Carpathians, S Poland. Folia Zoologica 65(3): 225–232. https://doi.org/10.25225/fozo.v65.i3.a8.2016
- Navarro-Castilla Á, Mata C, Ruiz-Capillas P, Palme R, Malo JU, Barja I (2014) Are motorways potential stressors of roadside wood mice (*Apodemus sylvaticus*) populations? PLoS ONE 9(3): e91942. https://doi.org/10.1371/journal.pone.0091942
- Ng SJ, Dole JW, Sauvajot RM, Riley SP, Valone TJ (2004) Use of highway undercrossings by wildlife in southern California. Biological Conservation 115(3): 499–507. https://doi. org/10.1016/S0006-3207(03)00166-6
- Nowak S, Mysłajek RW, Szewczyk M, Tomczak P, Borowik T, Jędrzejewska B (2017) Sedentary but not dispersing wolves *Canis lupus* recolonizing western Poland (2001–2016) conform to the predictions of a habitat suitability model. Diversity & Distributions 23(11): 1353– 1364. https://doi.org/10.1111/ddi.12621
- R Core Team (2018) R: a language and environment for statistical computing. R Foundation for Statistical Computing, Vienna. http://www.R–project.org
- Reeve N (1994) Hedgehogs. T&AD Poyser Natural History, London, 1–313.
- Rico A, Kindlmann P, Sedláček F (2007) Barrier effects of roads on movements of small mammals. Folia Zoologica 56: 1–12.
- Romanowski J (1998) Śladami Zwierząt. Państwowe Wydawnictwo Rolnicze i Leśne, Warszawa, 224 pp. [In Polish]
- Ruiz-Capillas P, Mata C, Malo JE (2015) How many rodents die on the road? Biological and methodological implications from a small mammals' roadkill assessment on a Spanish motorway. Ecological Restoration 30(3): 417–427. https://doi.org/10.1007/s11284-014-1235-1
- Rytwinski T, Soanes K, Jaeger JAG, Fahrig L, Findlay CS, Houlahan J, van der Ree R, van der Grift EA (2016) How effective is road mitigation at reducing road-kill? A meta-analysis. PLoS One 11(11): e0166941. https://doi.org/10.1371/journal.pone.0166941
- Sabino-Marques H, Mira A (2011) Living on the verge: Are roads a more suitable refuge for small mammals than streams in Mediterranean pastureland? Ecological Restoration 26(2): 277–287. https://doi.org/10.1007/s11284-010-0781-4

- Seiler A, Olsson M (2009) Are non-wildlife underpasses effective passages for wildlife? Proceedings of the 2009 International Conference on Ecology and Transportation (ICOET 2009), North Carolina State University, NC, Raleigh, 317–331.
- Simpson NO, Stewart KM, Schroeder C, Cox M, Huebner K, Wasley T (2016) Overpasses and underpasses: Effectiveness of crossing structures for migratory ungulates. The Journal of Wildlife Management 80(8): 1370–1378. https://doi.org/10.1002/jwmg.21132
- Trombulak SC, Frissell CA (2000) Review of ecological effects of roads on terrestrial and aquatic communities. Conservation Biology 14(1): 18–30. https://doi.org/10.1046/j.1523-1739.2000.99084.x
- van Bohemen HD (1998) Habitat fragmentation, infrastructure and ecological engineering. Ecological Engineering 11(1–4): 199–207. https://doi.org/10.1016/S0925-8574(98)00038-X
- Villalva P, Reto D, Santos-Reis M, Revilla E, Grilo C (2013) Do dry ledges reduce the barrier effect of roads? Ecological Engineering 57: 143–148. https://doi.org/10.1016/j.ecoleng.2013.04.005
- Visintin C, Van der Ree R, McCarthy MA (2016) A simple framework for a complex problem? Predicting wildlife-vehicle collisions. Ecology and Evolution 6(17): 6409–6421. https:// doi.org/10.1002/ece3.2306
- Ważna A, Maciantowicz M, Guzik P, Cichocki J, Nowakowski K, Kościelska A, Gabryś G (2014) The occurrence of the Eurasian elk *Alces alces* in Lubuskie Province. Przegląd Przyrodniczy 25(2): 101–109. [In Polish]
- Wiącek J, Polak M (2015) Does traffic noise affect the distribution and abundance of wintering birds in a managed woodland? Acta Ornithologica 50: 233–245. https://doi.org/10.3161 /00016454AO2015.50.2.011
- Yanes M, Velasco JM, Suárez F (1995) Permeability of roads and railways to vertebrates: The importance of culverts. Biological Conservation 71(3): 217–222. https://doi. org/10.1016/0006-3207(94)00028-O